

Development of Photo-Switching Ocean-Degradable Plastics with Edibility

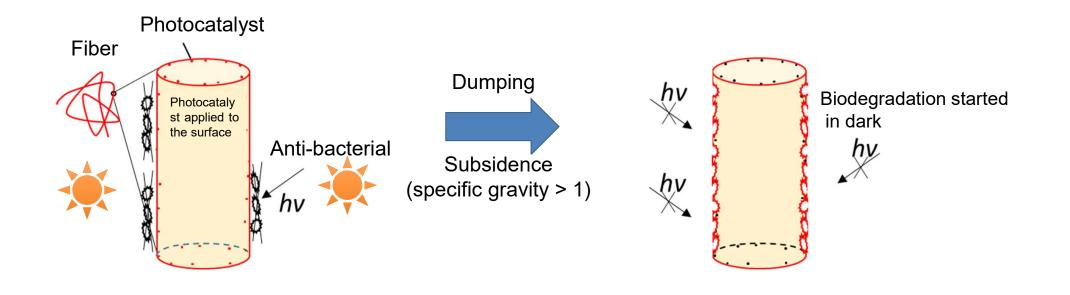
Presenter : Kazuya Nakata (Tokyo University of Agriculture and Technology) PM : Dr. KANEKO Tatsuo Graduate School of Advanced Science and Technology, Japan Advanced Institute of Science and Technology

Implementing organizations : Japan Advanced Institute of Science and Technology, Kobe University,

Nagoya University, Kagoshima University, Tokyo University of Science, Tokyo University of Agriculture and Technology,

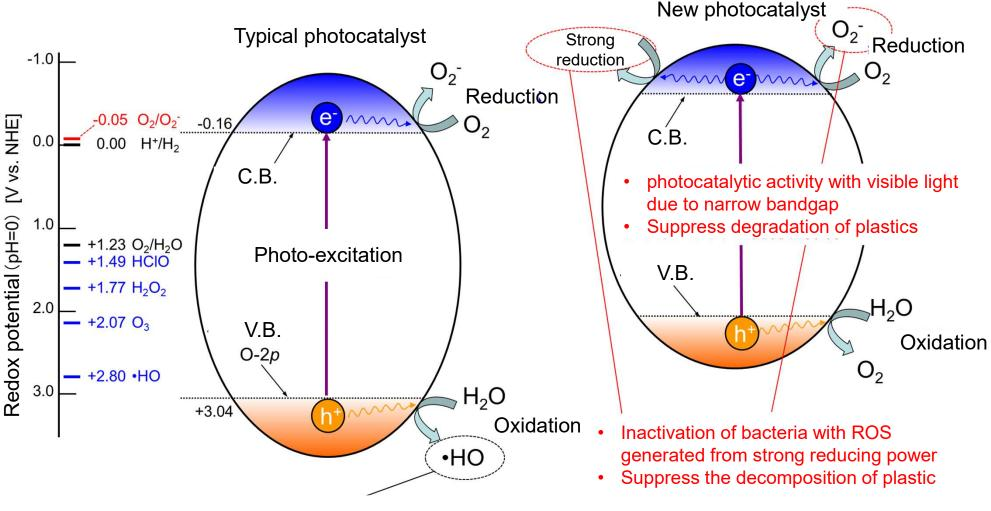
National Institute of Advanced Industrial Science and Technology(AIST),

Osaka Research Institute of Industrial Science and Technology(ORIST).



Development of antibacterial photocatalyst

Photocatalyst that can be sterilized under visible light without decomposing polymer



Most organic substances including polymer and bacteria can decomposed by the strong oxidizing power of reactive oxygen species.

Final goal in FY 2029

FY 2029 Goal [Final Goal]:

Comprehensively considering the results and findings obtained so far, it shows antibacterial properties by a photocatalyst that prevents biodegrading bacteria from growing on the polymer surface during use, and antibacterial activity in dark places such as underwater, seabed, and compost after use. The ultimate goal is to develop an OFF-type photo switch system in which biodegradation progresses and its mechanism is clarified (in charge: Tokyo University of Agriculture and Technology, Tokyo University of Science, JAIST, National Institute of Advanced Industrial Science and Technology).

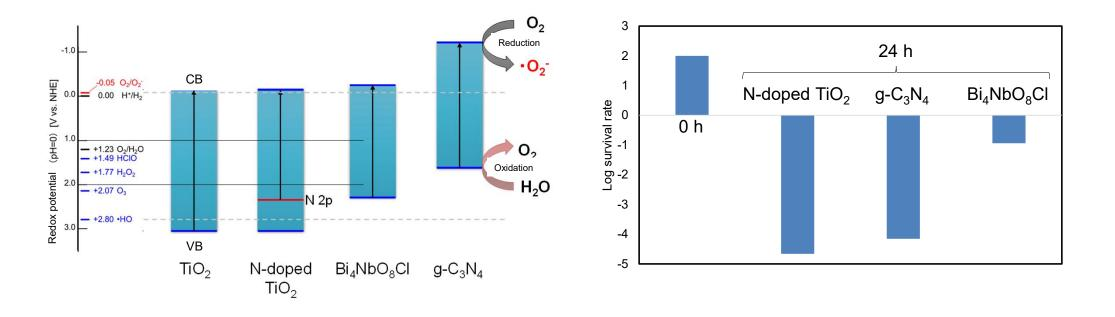
Plan and contents

Development of photocatalyst with antibacterial function

	2020	2021	2022	2023	2024	2025	2026	2027	2028	2029
Construction of synthetic method for anion-doping photocatalyst			→	•						
Construction of synthesis method of graphic carbon nitride photocatalyst Construction of synthetic method										
for acyl chloride photocatalyst Evaluation of particle size and										
shape dependence for photocatalytic activity										
Antibacterial performance evaluation										
Examination of antibacterial mechanism										
Modification of photocatalytic reduction antibacterial activity										
Modification of photocatalytic oxidative decomposition activity										
Selection of photocatalyst as a control										

Achievements in FY 2020


Search for a photocatalyst that exhibits antibacterial properties with visible light and does not damage the polymer



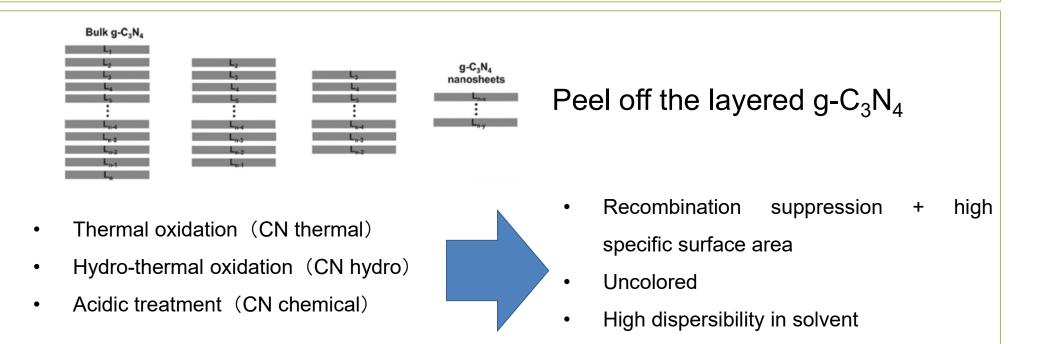
Syntheses of visible light responsive photocatalysts and confirmed that it exhibits antibacterial properties

$g-C_3N_4$

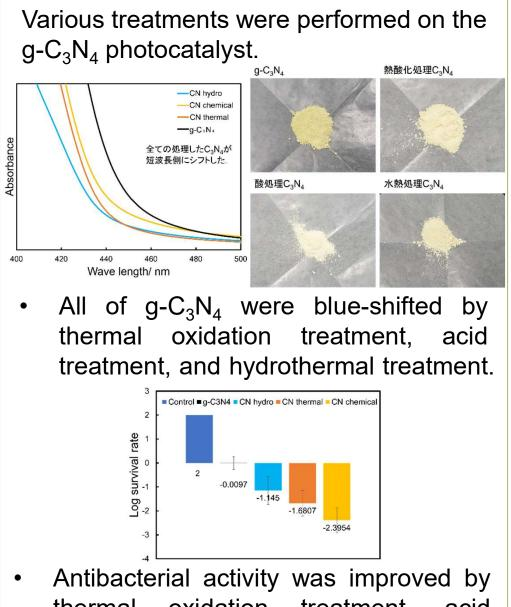
Of the three types of visible light responsive photocatalysts, we focused on the $g-C_3N_4$ photocatalyst, which has high antibacterial activity and low toxicity, and examined its improvement.



Layered structure allows high recombination rate and small specific surface area, which suppress high photocatalytic activity.

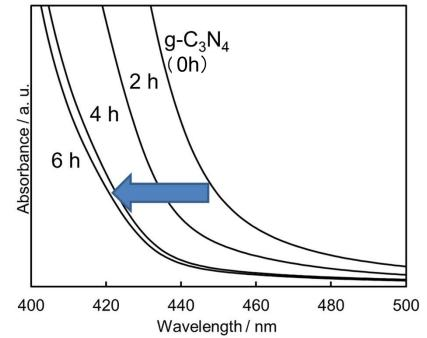


Achievements of this year



thermal oxidation treatment, acid treatment, and hydrothermal treatment of $g-C_3N_4$.

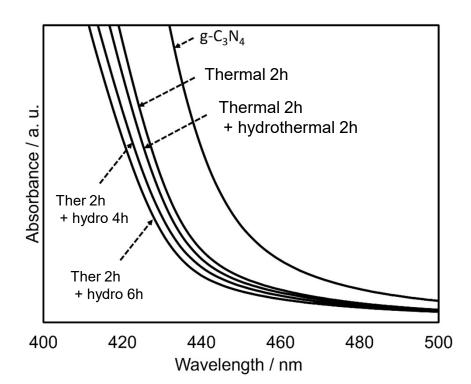
We investigated the optimization of the thermal oxidation treatment time of the g- C_3N_4 photocatalyst.



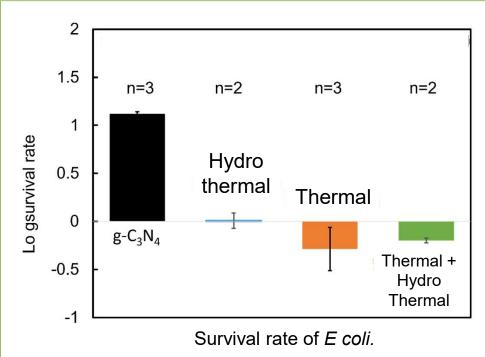
- As the thermal oxidation treatment time became longer, the absorption edge was blue-shifted.
- Since the sample having a long thermal oxidation treatment time is lighter in color than the sample having a short thermal oxidation treatment time, it is expected that it will be easier to apply to white fibers in the future.

Achievements of this year

The thermal oxidation treatment of the $g-C_3N_4$ photocatalyst has antibacterial activity, but it is considered that there are few hydrophilic groups on the surface of $g-C_3N_4$, thus there is a possibility that the wettability when coating fibers etc. in the future is poor. Therefore, we considered further hydrothermal treatment of the thermal oxidation-treated $g-C_3N_4$ photocatalyst.



• When the thermal oxidation-treated g- C_3N_4 photocatalyst was subjected to hydrothermal treatment, the absorption edge gradually blue-shifted as the treatment time increased.



- The sample obtained by hydrothermally treated the $g-C_3N_4$ photocatalyst subjected to the thermal oxidation treatment showed the same antibacterial activity as the case of the thermal oxidation treatment.
- In the future, we plan to study the dispersibility of the sample.

Plan and achievements in FY 2021

Continuing from last year, we investigated the synthetic process of anion-doped photocatalysts, graphitic carbon nitride photocatalysts, and silene-aulibyrias-based acidified photocatalysts that function in the ultraviolet to visible wavelength range. And, we will clarify the relationship between the elemental species dependence of anion doping, the synthesis condition dependence of graphitic carbon nitride photocatalysts and silene-aulibilias-based acidified photocatalysts, and photocatalytic activity. (Responsible: Tokyo University of Agriculture and Technology, Tokyo University of Science)

Achievement: 95%

→Regarding the antibacterial test, we had a meeting with Dr. Nakayama of AIST and Dr. Masui of Osaka AIST to confirm the details of the test conditions (October 21). → Joint research with Prof. Ogino of Kobe University on cytotoxicity of $g-C_3N_4$ photocatalyst (sample has been sent)

- Continuing from last year, we will continue to investigate evaluation methods for photodegradation and biodegradation of polymers.
- (Responsible: Tokyo University of Agriculture and Technology, Tokyo University of Science, Japan Advanced Institute of Science and Technology, National Institute of Advanced Industrial Science and Technology)

Achievement: 95%

